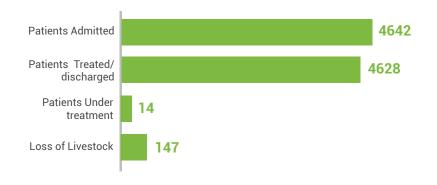
Situation Report for heatwave 2024

Progress on Heatwave Response

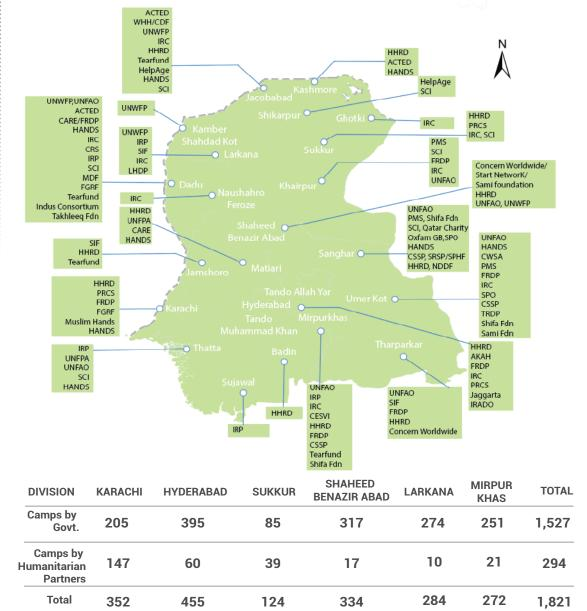
(Period Covered 1500 hrs 21-05-2024 - 1500 hrs 11-06-2024)

- --PDMA and DDMAs are closely monitoring the situation/ Heatwave Response Plan.
- --Provincial Emergency Operation Centre PDMA Sindh is closely coordinating with all DDMAs/District EOCs and all Humanitarian Partners.
- --Establishment of additional heat stabilization camps is ongoing in various districts.
- --40 Humanitarian Partners continued their support in Heatwave Response Plan by establishing 294 heat stabilization camps in various districts.
- --40 Humanitarian Partners conducted awareness sessions on heatwave impacts, distr--ibuted Information, Education & Communication (IECC) material, displayed Banners and awareness raising through print, electronic, social and local mediacontent approved by PDMA.
- --Deputy Commissioners / Chairmen DDMAs with dedicated team are regularly visiting heat stabilization camps in their respective districts.
- --40 Humanitarian Partners providing support in safe transportation/ shifting of referred patients from Camps to Heat Stroke Centers / hospitals.
- -- Deputy Commissioners/ Chairmen DDMAs initiated Plantation Drive in some of the districts

Patients	Patients	Patients	Loss of			
Admitted	Treated/discharged	Under treatment	Livestock			
4642	4628	14	147			



Heat Stabilization Camps establishted by the Government of Sindh and Humanitarain Partners (Presence of Humanitarain Partners in districts with active engagement in Heatwave Response Plan 2024)

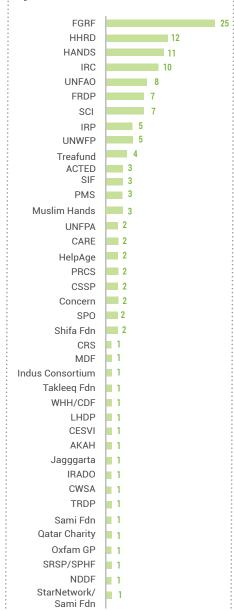


District Wise Heat Stroke Report

District wise Camps established By Government of Sindh



Humanitarian Partners Presence by District



Heat Stroke Report (Period Covered 1500 hrs 21-05-2024 - 1500 hrs 11-06-2024)

4642

4648

4 per of Patients 0

147

Number of Patients Admitted Number of Patients Treated/discharged Number of Patients Under treatment

Casualty

Loss of Livestock

Sr#	Division	District	Number of Patients Admitted			Number of Patients Treated/discharged				Number of Patients Under treatment			Casualty (if any)				Loss of Livestock					
			Male	Female	Children	Total	Male	Fernale	Children	Total	Male	Female	Children	Total	Male	Female	Children	Total	Goat/ Sheep	Buffalo/ Cow	Camel	Othe
1	- Karachi	Korangi	0	1	0	1	0	1	0	1	0	0	0	0	0	0	0	0	0	0	0	0
2		Malir	36	50	16	102	36	50	16	102	0	0	0	0	0	0	0	0	0	0	0	0
3		South	78	15	0	93	78	15	0	93	0	0	0	0	0	0	0	0	0	0	0	0
4		West	17	0	1	18	17	0	1	18	0	0	0	0	0	0	0	0	0	0	0	0
5	- Hyderabad	Badin	18	14	13	45	14	11	11	36	4	3	2	9	0	0	0	0	0	0	0	0
6		Hyderabad	39	13	0	52	38	13	0	51	1	0	0	1	0	0	0	0	8	3	0	0
7		Jamshoro	191	125	22	338	191	125	22	338	0	0	0	0	0	0	0	0	1	4	0	0
8		Matiari	3	0	0	3	3	0	0	3	0	0	0	0	0	0	0	0	0	0	0	0
9		Sujawal	101	46	14	161	101	46	14	161	0	0	0	0	0	0	0	0	0	0	0	0
10		Tando Allahyar	24	7	4	35	24	7	4	35	0	0	0	0	0	0	0	0	0	0	0	0
11		Ghotki	3	0	0	3	3	0	0	3	0	0	0	0	0	0	0	0	0	0	0	0
12	Sukkur	Khairpur	315	196	56	567	315	196	52	563	0	0	4	4	0	0	0	0	0	0	0	0
13		Sukkur	0	0	0	0	0	0	0	0	0	0	0	0	0	0	0	0	1	3	0	0
14		Sanghar	23	7	25	55	23	7	25	55	0	0	0	0	0	0	0	0	1	2	0	0
15	Shaheed Benazirabad	Shaheed Benazirabad	578	283	66	927	578	283	66	927	0	0	0	0	0	0	0	0	0	0	0	0
16		Naushahro Feroze	51	25	0	76	51	25	0	76	0	0	0	0	0	0	0	0	0	0	0	0
17		Jacobabad	254	144	113	511	254	144	113	511	0	0	0	0	0	0	0	0	0	0	0	0
18	Larkana	Kamber Shahdadkot	154	170	28	352	154	170	28	352	0	0	0	0	0	0	0	0	0	23	10	24
19		Kashmore	44	46	29	119	44	46	29	119	0	0	0	0	0	0	0	0	0	26	0	18
20		Larkana	99	97	41	237	99	97	41	237	0	0	0	0	0	0	0	0	0	0	0	0
21		Shikarpur	82	81	25	188	82	81	25	188	0	0	0	0	0	0	0	0	0	0	0	0
22	Mirpurkhas	Tharparkar	79	59	8	146	79	59	8	146	0	0	0	0	0	0	0	0	21	1	0	1
23	purnadu	Umerkot	465	102	46	613	465	102	46	613	0	0	0	0	0	0	0	0	0	0	0	0
		Total	2654	1481	507	4642	2649	1478	501	4628	5	3	6	14	0	0	0	0	32	62	10	43